
NTA Mozambique: public and inter household transfers

0


Belo Horizonte, Brazil 05 – 12th December, 2011

> Gilberto Norte Cassiano Chipembe



Outline

- Objectives
- Demographic background
- LCD
- Structure of Public Transfers and Structure of Inter household transfer.
- Way forward



Objectives

- Show the impact of age structure on Mozambican Economy.
- Understanding the structure of Public and Inter household transfer.

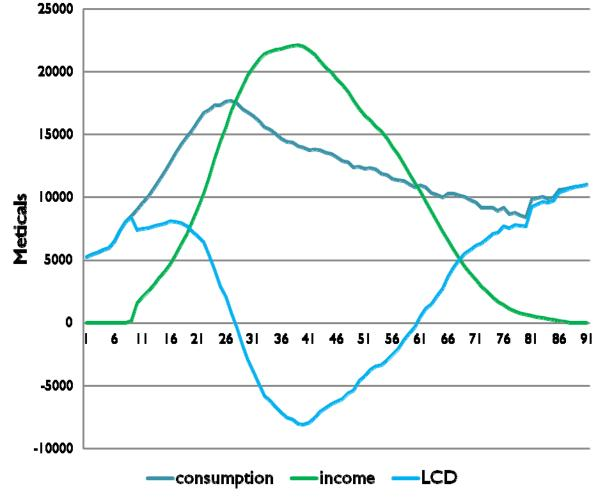


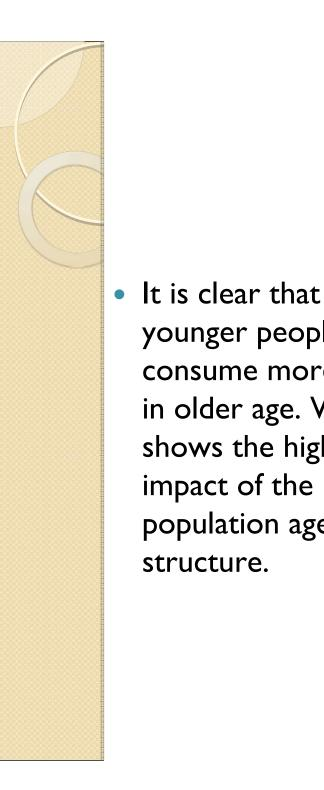
Demographic background

General Socio-demographic Indicators. Mozambique, 2008	
Indicators	2008
Population	21 208 000
size	799,380 km sq
Urban Population (%)	30.4
Rural Population (%)	69.6
Age distribuition (%)	
0-14 years	46.6
15 - 59	48.6
60 +	4.6
Dependency ratio	106
Growth Population rate (%)	2.5
Total Fertility Rate	5.7
Life Expectancy at birth	51.3
Poverty line	54.7



Individuals
between 28
and 58
produce
more than
they
consume.





younger people

shows the high

impact of the

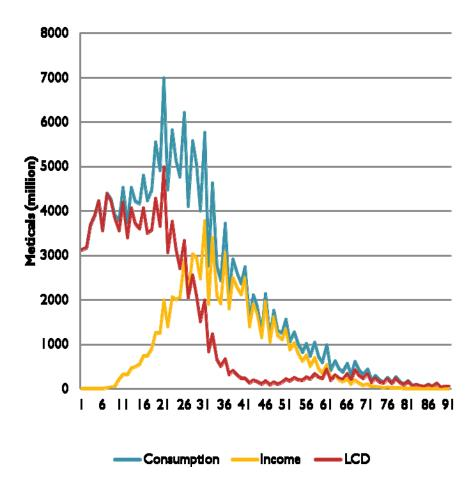
structure.

population age

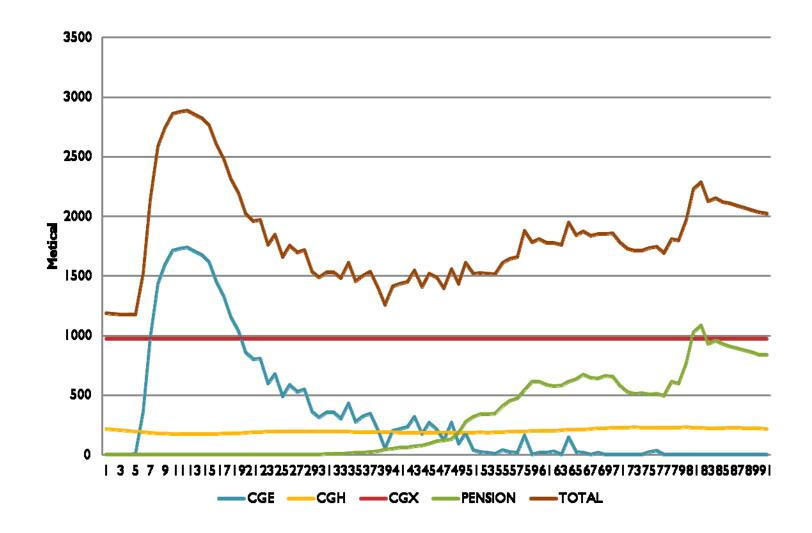
consume more than

in older age. What

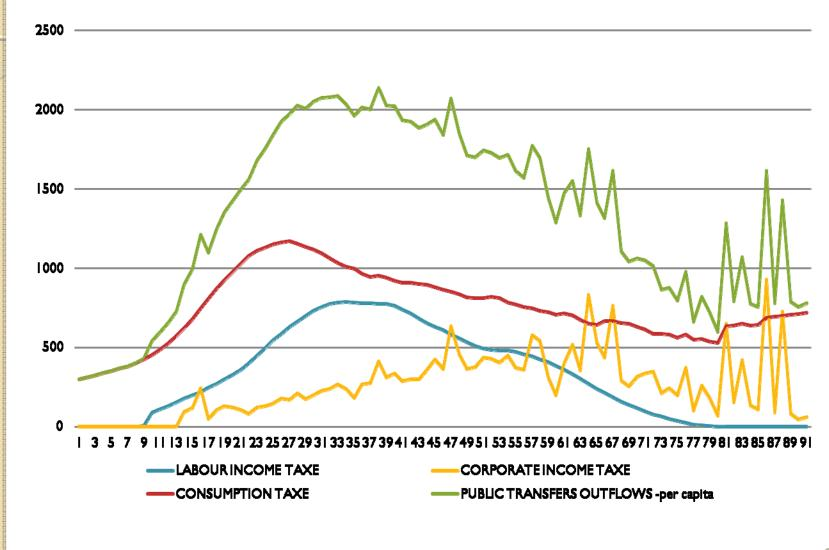
Consumption, Income and LCD (aggregate) - Mozambique, 2008



Public Transfer Inflows. Mozambique, 2008



Public Transfer Outflows per capita. Mozambique, 2008

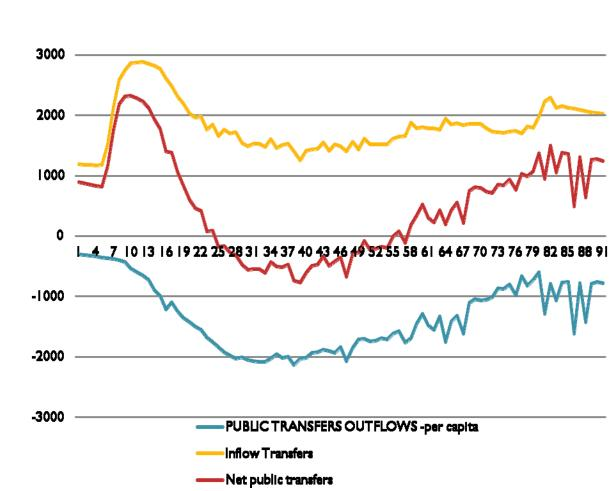


Net Public Transfers. Mozambique, 2008

There are few taxes that government get from taxes payers, compared to which transfers. 4000

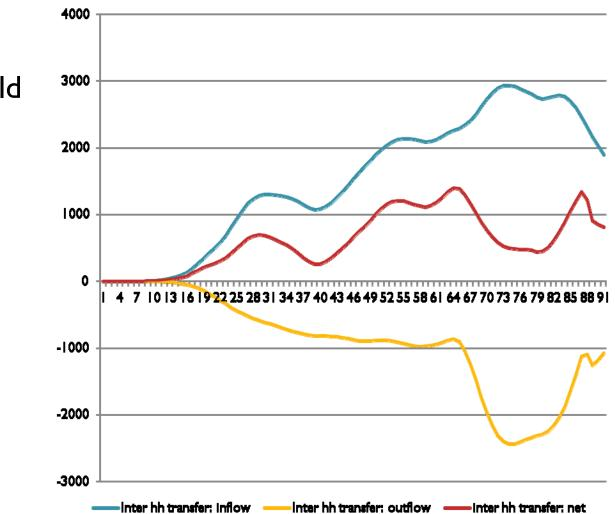
lt results in public deficit.


•



Inter household transfers. Mozambique, 2008

Net private inter household transfers is positive because remittances from ROW.





Way forward

- Complete the estimate of public age reallocations.
- Construct Intra Households transfers accounts.

THANK YOU